PHASE 6 - TRANSFORM: 9-12 CONCEPT 1














space camp study abroad flight school

13,457 students

Attend a CCS High School

High school student capacity OFCC will minimum co-fund

7,596 High School

Need to be built or renovated for

Built in previous FMP **High Schools**

21 Current number of schools **High Schools**

STUDENT CAPACITY

Other Regional High Schools 1500 - 2000

Students / School ****

700 Students / School

Average CCS

High School

DATA ANALYSIS FROM SIMULATION

Average number of High School Facilities per Simulation

OFCC* CO-FUNDING

2/3 Rule

Beechcroft

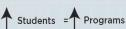
A: 378

If a building costs more than 66% to renovate than to replace, the state will not co-fund

of the total cost of the 70% project will be funded by the district

of the total cost will be funded by the state 30%

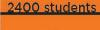
STUDENT OPPORTUNITY GAUGE



Where do most opportunities reside? Is this equitable?



=13,457 Students



2500+ students

Examples include:

Examples include:

adult education career tech

culinary arts ice hockey team

lacrosse team

field hockey team gymnastics

film studio

digital media

maker space

orchestra robotics

agriculture

1600 students

Examples Include:

ceramics poetry

multiple languages

strings band

engineering courses

oil painting

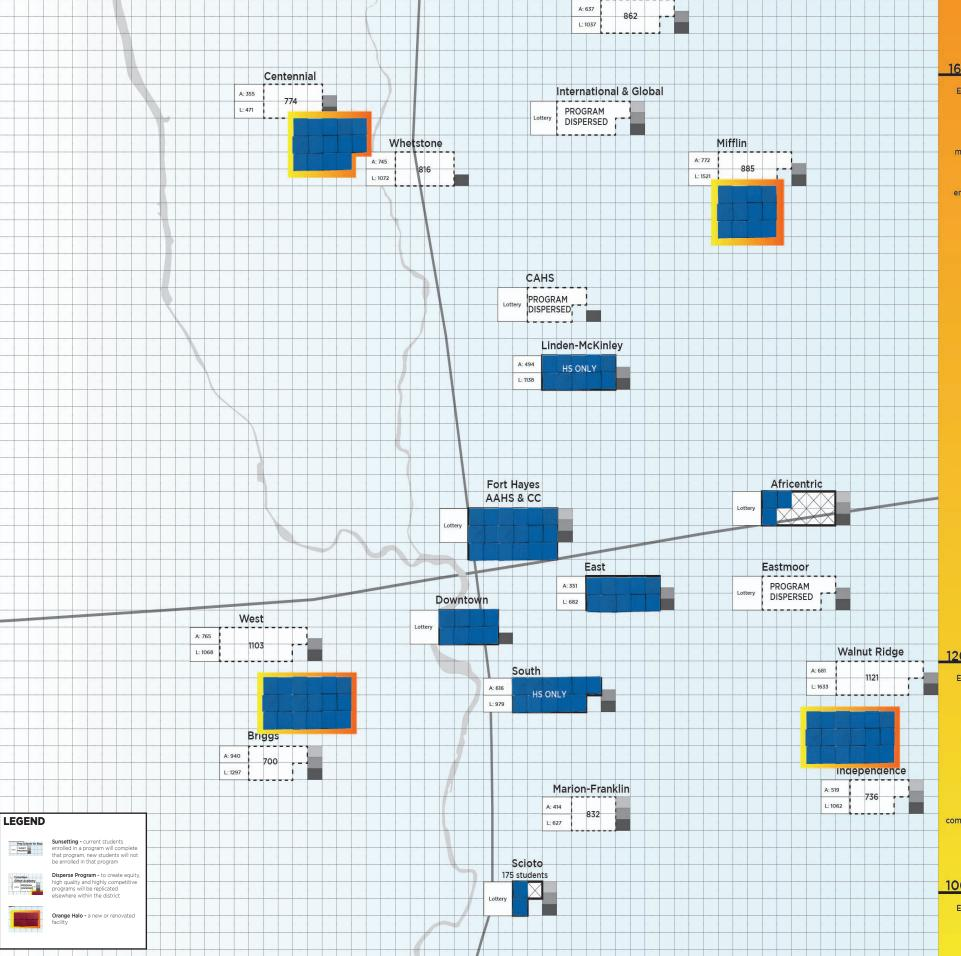
print making

maker space soccer team

AP courses

IB courses

drama



1200 students

Examples include: baseball team softball team wrestling team cheerleading marching band football team

computer programming

1000 students

Examples include: weightlifting track and field

800 students

marching band basketball team volleyball team


PHASE 6 - TRANSFORM: 9-12 CONCEPT 2













13,457 students

1200

minimum

Attend a CCS High School

High school student capacity OFCC will co-fund

7,596 **High School Students**

High Schools

Built in

of schools **High Schools**

Centennial

A: 355

West

1103

Briggs

A: 940

L: 1297

Need to be built or renovated for

Students / School Previous FMP ****

Current number

Whetstone

745

STUDENT CAPACITY

Other Regional Average CCS High Schools High School 1500 - 2000 700 Students / School

DATA ANALYSIS FROM SIMULATION

Average number of High School Facilities per Simulation

OFCC* CO-FUNDING

If a building costs more 2/3 than 66% to renovate Rule

than to replace, the state

of the total cost of the project will be funded by 70%

of the total cost will be 30% funded by the state

Beechcroft

914

niand

ifflin

Africentric

Eastmoor

PROGRAM

DISPERSED

Walnut Ridge

1121

muependence

736

A: 519

L: 1062

862

International & Global

A: 378

L: 641

A: 637

L: 1037

PROGRAM MERGED TO NEW

CAHS PROGRAM

Fort Hayes HS

South

Scioto 175 students

MS ONLY

A: 616

L: 979

Downtown

MOVED TO EAST

Linden-McKinley

A: 351

L: 682

Marion-Franklin

EAST HS CAHS


PROGRAM

MERGED TO NEW NE HIGH SCHOOL





Where do most opportunities reside? Is this equitable?



=13.457 Students

Examples include:

2400 students

2500+ students

Examples include space camp

study abroad

adult education career tech

culinary arts

ice hockey team

lacrosse team

swim team field hockey team

gymnastics

film studio

digital media

maker space

orchestra

agriculture

1600 students

Examples Include

ceramics poetry

multiple languages

strings band

engineering courses

oil painting print making

maker space

soccer team

AP courses IB courses

1200 students

Examples include baseball team

softball team wrestling team

cheerleading

marching band

football team

computer programming

1000 students Examples include:

weightlifting track and field

marching band

basketball team volleyball team

800 students

HBUS LEGATARCHITECIS O

LEGEND Prep Schools for Boys Orange Halo - a new or renovated

PHASE 6 - TRANSFORM: 9-12 CONCEPT 3



13,457 students Attend a CCS High School

High school student capacity OFCC will minimum co-fund

7,596 **High School Students**

High Schools

21

High Schools

Centennial

A: 355 L: 471

Need to be built or renovated for

of schools

Students / School Built in Previous FMP

Current number

Whetstone

A: 745

L: 1072

CRITICAL THINKING

Other Regional Average CCS High School 1500 - 2000 700 Students / School ****

**** **DATA ANALYSIS FROM SIMULATION**

STUDENT CAPACITY

High Schools

Average number of High School Facilities per Simulation

OFCC* CO-FUNDING

CREATIVITY

If a building costs more 2/3 than 66% to renovate Rule than to replace, the state

of the total cost of the project will be funded by 70% the district

of the total cost will be 30% funded by the state

Beechcroft

914

Northland

International & Global

862

Mifflin

L: 1521

885

Africentric

Eastmoor

PROGRAM

DISPERSED

Walnut Ridge

1121

Independence

736

A: 378

L: 641

A: 637

CAHS PROGRAM

Fort Hayes HS

South

MS ONLY

A: 616

L: 979

Downtown

MOVED TO EAST

Linden-McKinley MS ONLY

A: 351

L: 682

Marion-Franklin

EAST HS CAHS



↑ Students =↑ Programs

GLOBAL EMPATHY

Where do most opportunities reside? Is this equitable?



=13.457 Students

2400 students

2500+ students

Examples include space camp

> study abroad flight school

Examples include:

adult education career tech

culinary arts

ice hockey team

lacrosse team

swim team

field hockey team

gymnastics

film studio

digital media

maker space

orchestra

agriculture

1600 students

Examples Include ceramics

poetry

multiple languages strings band

engineering courses

oil painting

print making

maker space

soccer team AP courses

IB courses

1200 students

Examples include baseball team

softball team wrestling team

cheerleading

marching band

football team

computer programming

1000 students

Examples include: weightlifting track and field

marching band

volleyball team

HBUS LEGATARCHITECIS O 800 students

West 1103 Briggs A: 940 L: 1297

LEGEND

Orange Halo - a new or renovated

Scioto 175 students

basketball team